



Calendar Preferences



Use Address on Staff to see Distance to Appointment on Scheduling Calendar

Color-code your Staff members on the Staff Calendar

How to enable Market Segments on the Calendar, User and Staff

Manage Calendar Preferences – what is displayed on the calendar

Using Staff Score to Sort the Calendar by NSLI or NPS

Custom Calendar Text on Appointment and Project Activity tiles

Staff Addresses

Address & Contact In	formation		
	Street Address 1	4249 Easton Way	
	Street Address 2		1
	City	Columbus	•
	State/Province	он	
	Zip/Postal Code	43219	•
	Email ②	carl@internet.com	
	Street Address		
	Cit	-	
	State/Province	₽ OH	
	Zip/Postal Code	e 43130	
	Emai	il ② stephensales@internet.com	
_	ergency Contact Relationship	0	
Eme	ergency contact Relationship	P	

Staff Addresses allow Schedulers to see the **Distance** from the Staff member's Address to the Appointment being scheduled.

Complete the Address fields on the Staff record for each person's starting location. This could be your office, warehouse or even the rep's residence.

Scheduling Calendar

Sales Rep 😐	1	2
(None)	0	0
<u>Bertram Sales Rep</u> (5.52 mi)	•	•
<u>Billy Sales Rep</u> (5.52 mi)	•	•
<u>Bobby Sales Rep</u> (5.52 mi)	•	•
<u>Sammy Sales</u> (5.52 mi)	•	\bullet
<u>Stephen Sales</u> (25.80 mi)	•	•

In this example, Stephen leaves from home, whereas our other Reps all leave from our office.

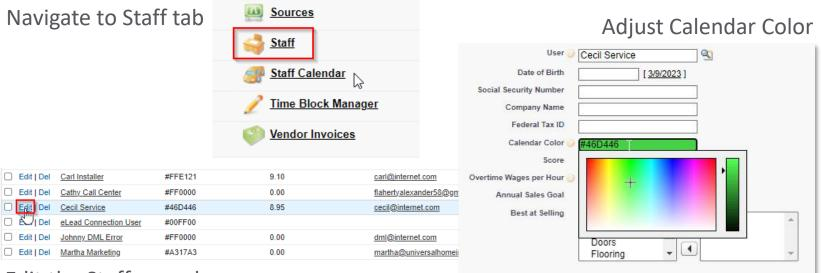
Color-code your Staff for the Calendar



oday O O M	ar 12 — 18 2023	5				day by staff week by staff	f month by staff day week mon
	Sun Mar 12	Mon Mar 13	Tue Mar 14	Wed Mar 15	Thu Mar 16	Fri Mar 17	Sat Mar 18
(Not assigned)							
ertram Sales Rep			4p-5p Zane Test (777) 688-5555 769 Zane St Columbus 43212 Doors		1p-3p Jason Smith (814) 563-2548 135 Village Drive Columbus 43214 Flooring	23 Luna Test 13 (876) 878-8371 123 Main St Ladson 29458 Roofing	
			6p-7:30p Marino Test (777) 605-6555 1216 West 5th Columbus 43212 Windows			40-60 Quote Testing (866) 421-3360 4246 Easton Way Columbus 43214 Service	
Billy Sales Rep			(001) 322-5395 (601) 322-5395 (601) 322-9101 2846 Standard St Bakersfield 93308 Flooring			(408) 734-2129 (408) 734-2129 (408) 734-3408 222 Casplan Dr Sunnyvale 94089 Doors	(213) 680-0282 (213) 680-0282 (213) 680-0282 (213) 680-3086 386 S Grand Ave #-4400 Los Angeles 90071 Windows
Bobby Sales Rep					10a-12p Acom Apartments (777) 685-5555 123 Acom St. Apt 3A Columbus 43212 Windows	4: 8a-10:30a Jesse James (740) 703-3434 19 Victorian Gate Way Columbus 43215 Bathrooms	
Carl Installer		7:30a-1:30p install Pearl Smith and Alberta Test (777) 688-5855 641 North High Columbus 43215 Doors	Lucas Test (777) 968-5555 2725 North High St Columbus 43202 Siding	8:30a-12:30p Install Alexander Lewis (777) 686-5555 1006 West 6th Columbus 43212 Windows			
Cecil Service				8a-4p Install 2 Ben Cameron (777) 086-5555 130 Chestrut Columbus 43215			
Peter Project		7:30a-1:30p Measure Pearl Smith and Alberta Test (777) 686-5555 641 North High Columbus 43216 Deore	Sa-5p Install Virginia Test (777) 688-5555 875 High Street Columbus 43215 Flooring	 8:30a-12:30p Measure Alexander Lewis (777) 808-5555 1505 West 6th Columbus 43212 Windows 	Ba-12p Measure Lucas Test (777) 888-555 2726 North High St Columbus 43202 Sidina		
				11:30a-5p Measure Angle Test (878) 876-8379 123 Main St Austin 78748 Flooring	88-40 Install 3 Ben Cameron (777) 888-8555 130 Chestnut Columbus 43215		
Sammy Sales		Merry Arbuthnot (580) 383-5753 (580) 303-6784 107 W Blackwell Ave Blackwell 74831 Doors		 Sa-4p Install Ben Cameron (777) 906-5555 130 Chestnut Columbus 43215 	Sa-11a Lany Test (\$76) 876-8370 124 Main St Columbus 43215 Bathrooms.Doors	* 12p-2p Sean Carter (740) 204-5335 315 N 21st St Newark 43055	
		0005			2p 4p Bertha Alger (707) 898-8104 (707) 898-9104 151 Oaklawn Ct Columbus 43215 Skiling		
Stephen Sales					38-11a Lany Test (876) 875-8370 124 Main St Columbus 43215 Bathrooms,Doors		
Steve Service		8x-1p Install (312) 686-0045 (312) 686-0045 (312) 686-0046 843 W Monroe St Chicago 60507			 Ba-11a Distance Show (777) 668-6565 130 Chestnut Columbus 43215 Service 		

Quickly spot who is assigned an Appointment or Project Activity from the Calendar.

Edit the Color of each Staff record



Edit the Staff record

Best Practice: Two People on the same Crew?

Copy and Paste the Hexadecimal code to make Staff members the same color if they are always working together

Set Market Segment Values for Staff/Users

1: Set Values

Setup > Customize > Users > Fields > Market Segment

				5 ,
alues	New Reorder	Replace Printable View Deactivate Selected Replace Selected	cted	Related Lookup Filters Validation Rules
Action	Values	API Name	Default	
Edit Del Deactivate	No segments have been defined	No segments have been defined		
🗌 Edit Del Deactivate	Cincinnati	Cincinnati		Administration Setup
🗌 Edit Del Deactivate	Columbus	Columbus		Release Updates
🗌 Edit Del Deactivate	Cleveland	Cleveland		Manage Users
□ Edit Del Deactivate	Dayton	Dayton		Users
	Ma	arket Segment Available		Cincinnati
		No segment	ts have been defir	
				Cleveland

Users

Fields

Page Layouts

2

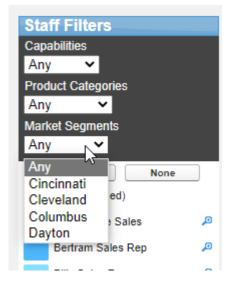
2: Select each User's Market Segments

Setup > Manage Users > Users > Edit User > Market Segment

Enable Market Segment Filters on the Calendar

3: Enable 'Use Market Segments' checkbox Settings > Advanced > Use Market Segments > Save

🥐 Setting	S				
Sources	Product Catego	ries Ema	il Advanced	Other Tasks	Mobile
			Save		
	Use Market Segments 🕜				
	Enable RRP (Lead Paint) (Compliance 🍘				
	Enable Calendar Drag and Drop 🥥	✓			



Be sure to set Market Segments for Inactive Users too!

This does not add Market Segment to Prospect, Appointment, Sale or Project objects. For a more advanced Market Segment setup, see also: <u>Zip Code customization</u>

Manage Calendar Preferences

Certain Fields can be displayed on the Staff Calendar tiles using Calendar Preferences under the Custom Settings menu.

Location	Universal Home Improvement	Appt Title: Show Address	\checkmark
Appt Title: Show City	✓	Appt Title: Show Components	1
Appt Title: Show Phone	✓	Appt Title: Show Prospect	✓
Appt Title: Show Zip	✓	Project Title: Show Address	✓
Project Title: Show City	✓	Project Title: Show Job Type	1
Project Title: Show Phone	✓	Project Title: Show Prospect	1
Project Title: Show Zip	✓	Project Title: Show Project Custom	
Appt Title: Show Appt Custom 🥝		Appt Title: Show Distance to Next Appt	
Sort Staff by Score 📀		Show Staff Score(s) 🥝	
Project Activity: Record Owner Time Zone 🕗			

- Prospect Name
- Phone(s)
- Street Address, City and Zip
- Product Category
- Custom Calendar Text

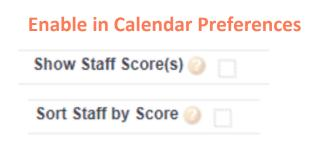
Check out this Article on adjusting <u>Calendar</u> <u>Preferences</u>

9a-1p Install Emilie Ackers (312) 666-9045 (312) 666-0646 843 W Monroe St Chicago 60607 Windows 2p-4p Bertha Alger (707) 898-8877 (707) 898-9104 151 Oaklawn Ct Columbus 43215 Siding

Using Staff Score to Sort the Calendar

All None	
(Not assigned)	
Anita Inside Sales	ø
Bertram Sales Rep	ø
Billy Sales Rep	ø
Bobby Sales Rep	ø
Calvin Installer	ø
Carl Installer	ø
Cecil Service	ø
Martha Marketing	ø
Peter Project	ø
Sammy Sales	ø
Stephen Sales	ø
Steve Service	ø
Sylvia Service	ø
Wallace Warehouse	ø

By default, Staff are listed Alphabetically in the Staff Calendar Filters menu

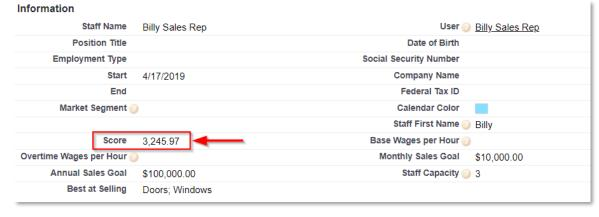


Both Settings must be Enabled

Check out our Help Center Article on Enabling Staff Score and Sorting by Score

Using Staff Score to Sort the Calendar

This field could be used to store date like NSLI, ADL or NPS Scores, or a combination.



When enabled, the All None Staff are sorted by (Not assigned) () Staff Score Sammy Sales (3895.79) Ð Bertram Sales Rep (3691 Ð Billy Sales Rep (3245.97) Ð Bobby Sales Rep (2789.6 Ð Stephen Sales (2654.25) Ð Peter Project (9.20) Ð Sylvia Service (9.20) Ð Carl Installer (9.10) Ð Steve Service (9.10) Ð Cecil Service (8.95) Ð Calvin Installer (8,75) Ð Anita Inside Sales (0.00) Ð Martha Marketing (0.00) Ð Wallace Warehouse (0.00 ø

In my example system, the Sales staff are scored on NSLI, while the Installers and Service staff are scored on NPS.

Add something Custom to the Calendar tiles

Create a Flow or Process automation to update the Custom Calendar Text Field with the data you'd like displayed on the Calendar.

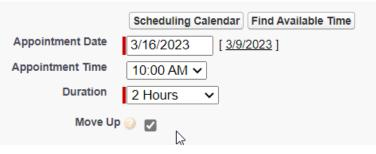
Simply use a Text Field on the Appointment to enter the data you want to appear on the calendar...

Information		
Sta	tus 🛃 Assigned	
Ту	ype New	
Comme	ints	
One Drive U	JRL 🕜	
Appt Calendar Comme	ents @ Three Units in the same building, all need new Kitchen flooring and carpeting throughout.	
Type the Details here which will appear on the Staff Calendar		

10a-12p Acorn Apartments (777) 666-5555 123 Acorn St, Apt 3A Columbus 43212 Flooring Three Units in the same building, all need new Kitchen flooring and carpeting throughout.

improveit 360 can further Customize your Calendar tiles

Display icons using Text formulas and HTML! Starting at \$500 our team can create automation to populate icons and custom data.





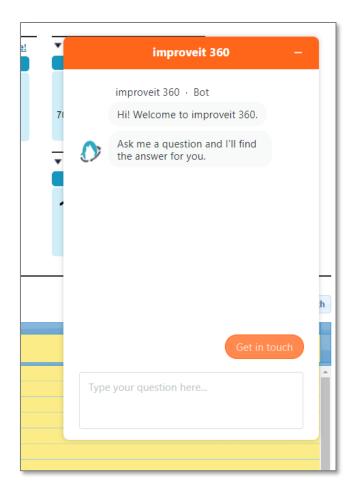
In this example the **Move Up** checkbox on the Appointment page is represented on the Calendar tile as a White Arrow. When the checkbox is True, the arrow is displayed.

Note: Custom Calendar Text Field is limited to 2048 Characters

How to reach us?

- Admins Use the Help Bot within your system: Click Get in Touch
- 2. Open a Ticket at: <u>https://support.improveit360.com/</u>
- 3. Or Email Us: support@improveit360.com

Support Office Hours: Monday – Friday, 9am-5:30pm Eastern time



CONTACT US